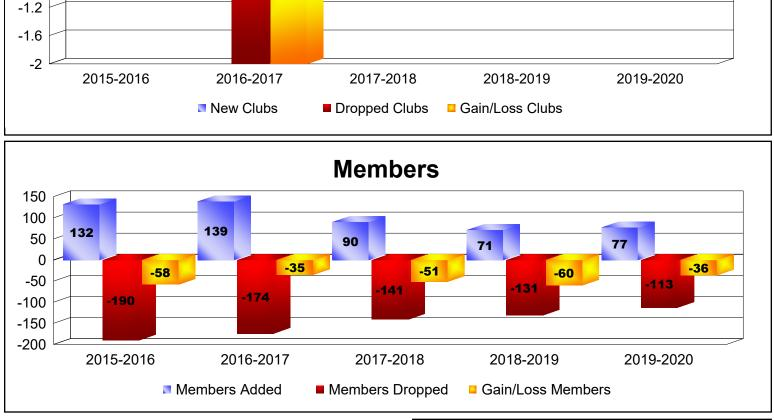
District 8 S

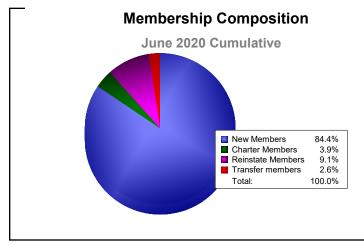
As of June 2020 Cumulative

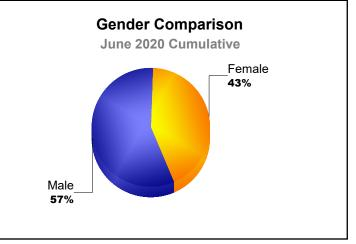
Year	New Clubs	Dropped Clubs	Gain/ Loss Clubs	New Members	Charter Members	Reinstate Members	Transfer Members	Total Member Added	Total Members Dropped	Gain/ Loss Members
2015-2016	0	-1	-1	117	0	4	11	132	-190	-58
2016-2017	0	-2	-2	128	2	4	5	139	-174	-35
2017-2018	0	0	0	78	3	5	4	90	-141	-51
2018-2019	0	-1	-1	63	2	5	1	71	-131	-60
2019-2020	0	-1	-1	65	3	7	2	77	-113	-36
Average	0	-1	-1	90	2	5	5	102	-150	-48
Clubs										
-0 -0.4 -0.8	-1	-1	0		0 0	0	0	-1	-1 -1	

-2

-2







MBR0065